

Large Volume Injection of Pesticides Using Low **Pressure Gas Chromatography**

Jana Hepner, Jaap deZeeuw, Joe Konschnik, Hansjörg Majer

Restek Corporation, Bellefonte, PA, USA

Introduction

Concurrent Solvent Recondensation Large Sample Volume splitless injection (CSR-LVSI, or LVI) is a sample technique that overcomes the limitation of the maximum injection volume to 1 - 2 µL valid for classical splitless injection. Low Pressure Gas Chromatography is a novel technique that had been successfully used for pesticide screening and quantification. The LPGC configuration with the restrictor/guard column lends itself to the requirements of the CSR-LVSI and has a potential to improve the sensitivity and lower detection limits. Large volume injection of acetonitrile and acetonitrile - toluene samples were evaluated in range of $1 - 25 \mu$ L for peak shapes and the relationship between the peak area and injection

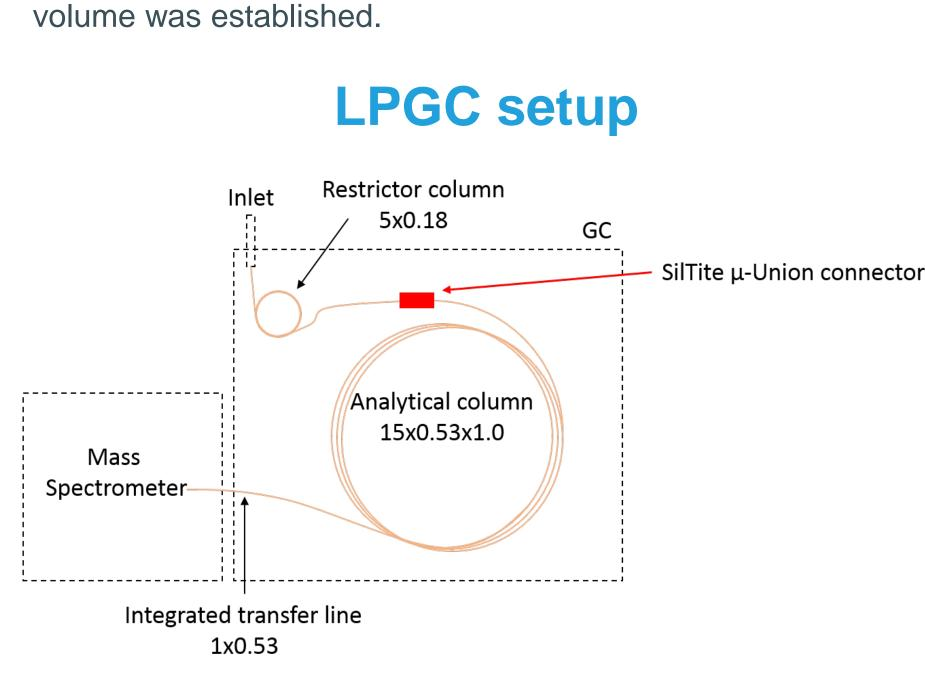
Large Volume Injections

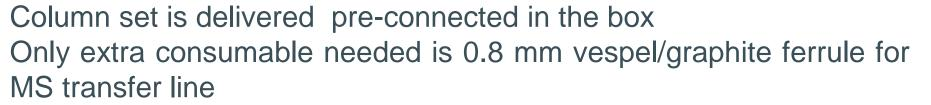
- GC oven set to temperature below the boiling point of the solvent
- Fast injection with liquid band formation
- Liquid sample is deposited on glass wool
- Pressure surge from evaporating solvent "pumps" sample into retention gap
- Most of solvent goes into retention gap

- Lower detection limits
- Saves time in sample prep
- Eliminate need for expensive PTV Large volume splitless injection needs:
- A splitless injection device
- A liner with glass wool
- A retention gap that has to be coupled

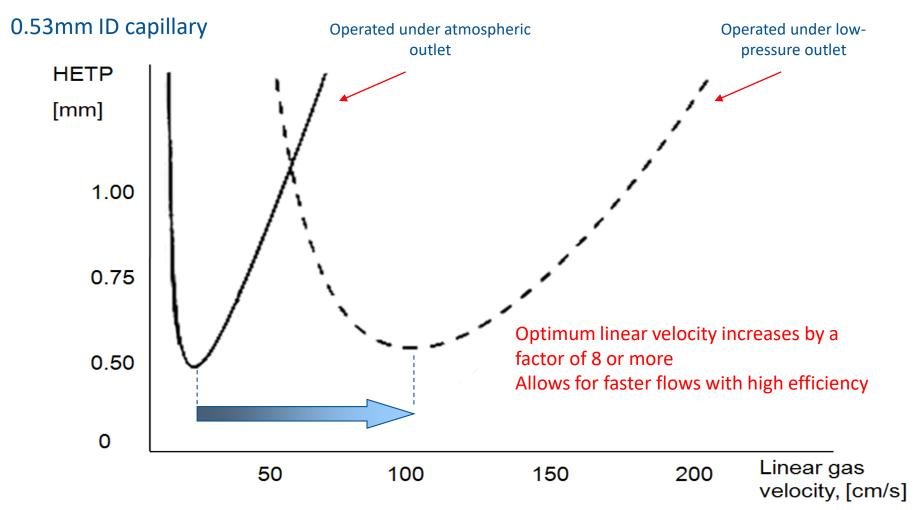
Comparison of 1-5 µL Injection in ACN Methyl Pirimiphos

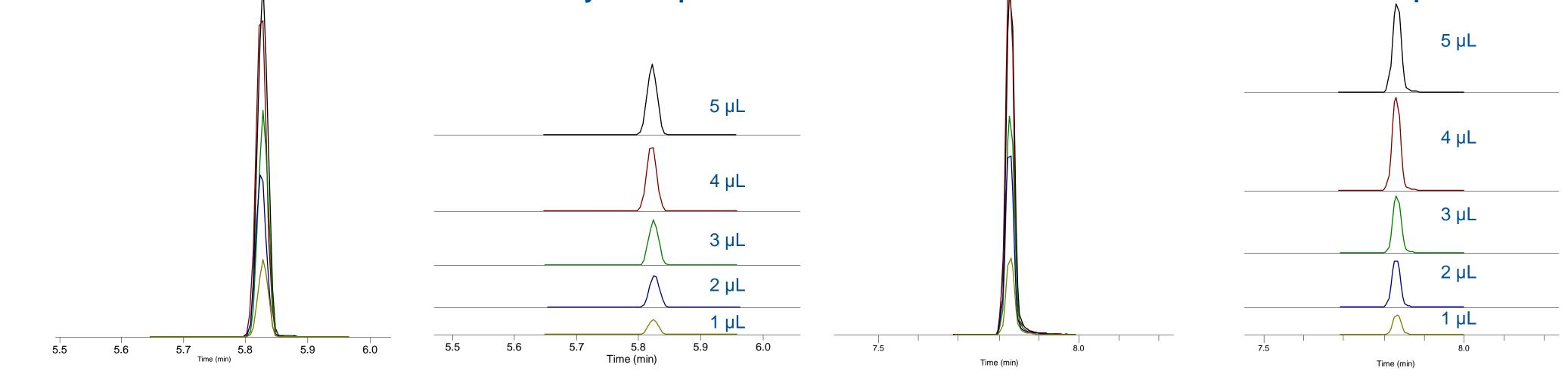
Coumaphos






LPGC and Optimum Linear Velocity

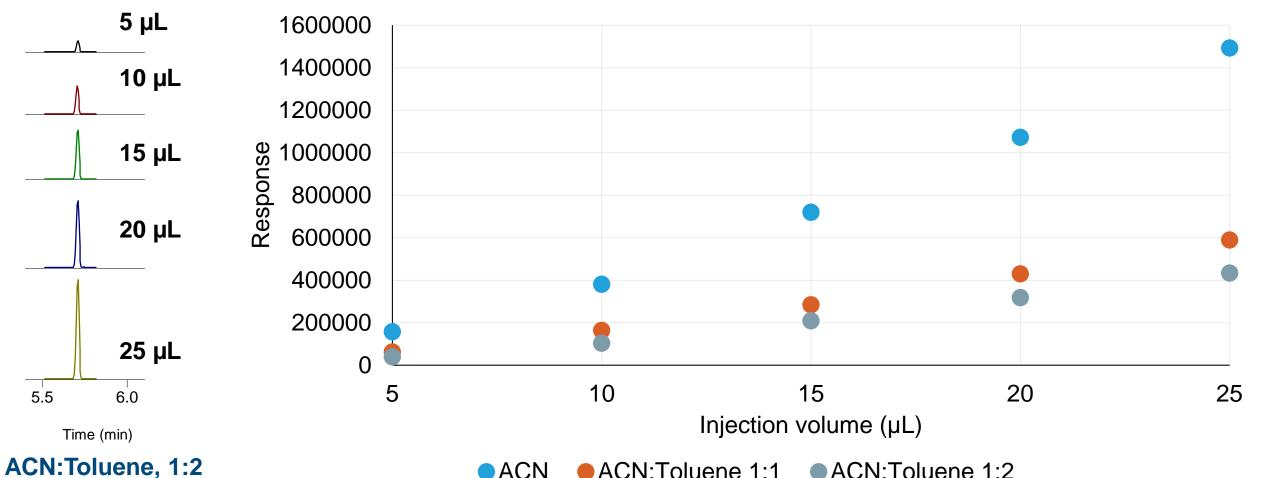




Comparison of 5-25 µL Injection in ACN and ACN:Toluene



Methyl Pirimiphos



Advantages of LPGC

Fast analysis with short 0.53 mm capillaries

Short analysis times

Increased sensitivity

Higher capacity

Peak width enough for any type of MS

Lower elution temperatures

Elution at 50-80°C lower temperatures

Lower bleed (compared to other thick film columns)

Standard injection techniques, high volume injections

Overcoming Limitations of LPGC

Loss of theoretical plates (compared to conventional column)

Can be mitigated by selective MS detection

Higher bleed from thicker film

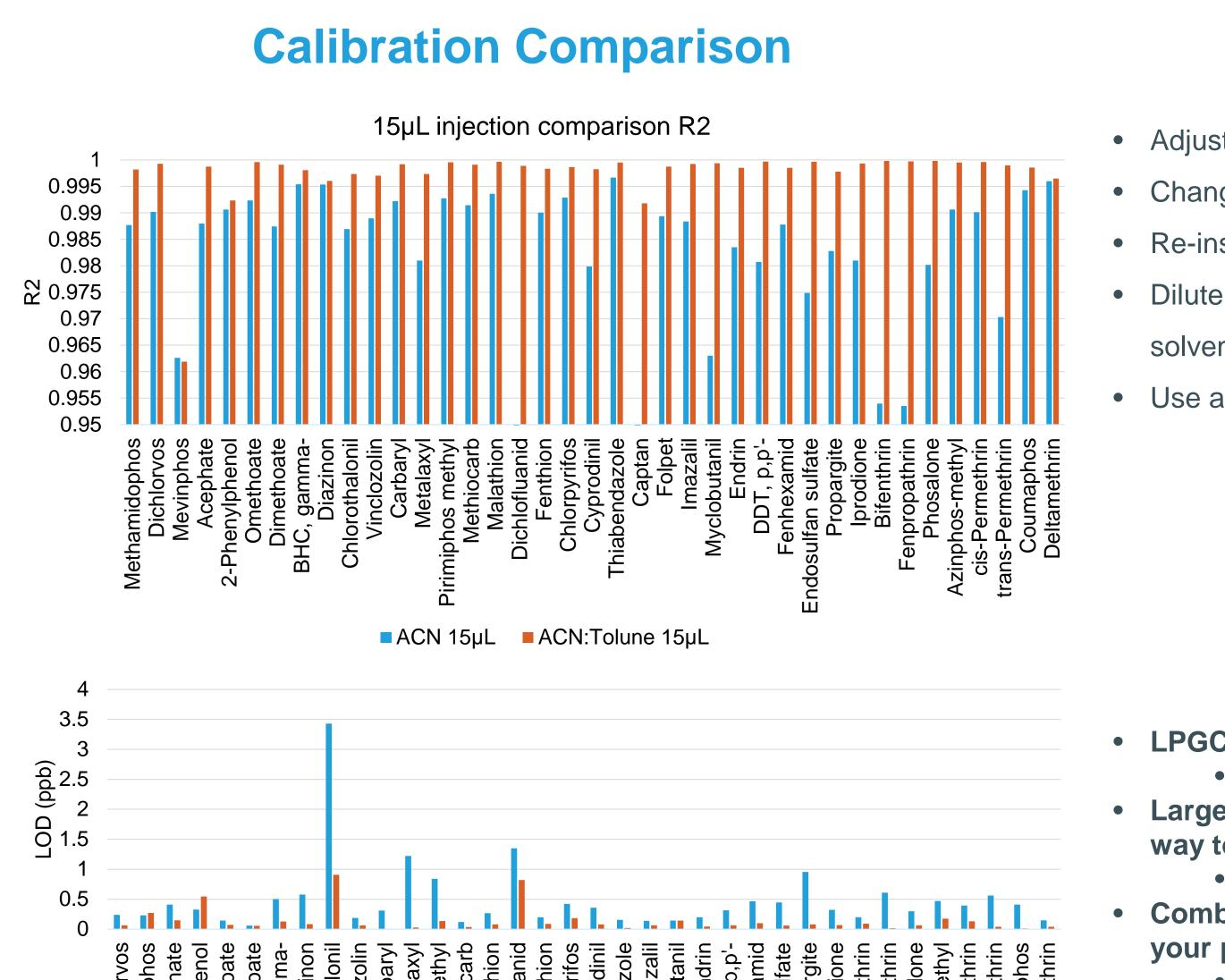
Lower elution temperatures

Greater potential for leaks

Pre-connected, leak-free tested column set

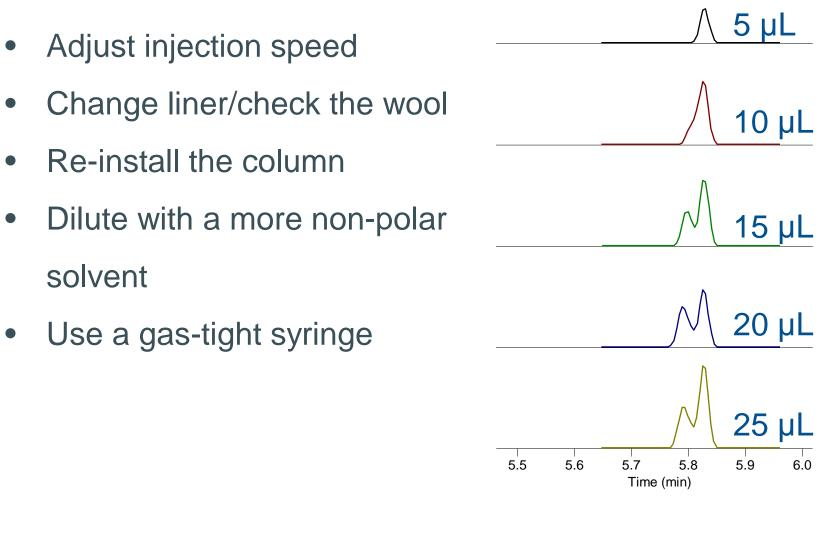
More complicated to cut analytical column

Less need to cut column



● ACN ● ACN:Toluene 1:1 ● ACN:Toluene 1:2

Peak Splitting




Conclusions

- LPGC is a great tool for fast and robust analysis
 - Generally 3-4x faster analysis
- Large volume splitless injection is a convenient way to introduce more than 1-2 µL sample
 - Without upgrading your instrument
- Combination of these two techniques can improve your pesticide analysis!
 - Higher sensitivity
 - Potentially easier sample prep

Need for MS instrument under vacuum

Rapid oven heating needed for optimal performance

Either 220 V instrument or accelerator oven insert



Great peak shapes at high volumes Addition of toluene improves the calibration





Restek patents and trademarks are the property of Restek Corporation. (See <u>www.restek.com/Patents-Trademarks</u> for full list.) Other trademarks are registered trademarks are registered in the U.S. and may also be registered in other countries.