

Poster Reprint

ASMS 2018 TP-157

GC-MS Combined with Chemometric Method for Analysis of Rapid Aged White Tea Compared with Natural Aged and Fresh White Tea

Dandan Qi¹; Wei Chen¹; <u>Chengying Ma¹</u>; Wenwen Wang²; Junxi Cao¹; Aiqing Miao¹; Shi

Pang¹

¹ Tea Research Institute, Guangdong Academy of Agricultural Sciences, Guangdong, China

² Agilent Technologies Company Ltd., Beijing, China

Introduction

It is known that volatile aroma compounds determine the aroma profile of tea. White tea, a kind of slightly fermented tea, is considered as the minimallyprocessed form of tea with only two main processing steps: withering and drying ^[1]. After a long aging period, white tea can develop unique aroma characteristics and then is named aged white tea. It is similar with the aging process of red wine and Pu-erh tea to some extent^[2]. Solid phase micro-extraction coupled with gas chromatography-mass spectrometry (GC-MS) is proven to be an effective way to extract and analyze volatile compounds. In addition, chemometrics has advantages in extracting relevant information and discovering patterns in a large series of data. Herein, GC-MS coupled with chemometrics is applied to the analysis of the difference in volatile compounds among four treatments for white teas including fresh white tea (FWT), control group white tea (CKWT), rapid aged white tea (RAWT) and natural aged white tea (NAWT).

Method

The four white teas were analyzed by solid-phase micro-extraction and a triple quadrupole GC/MS/MS operated in MS scan mode. MassHunter Qualitative software was applied to extract the compound information and export data in compound exchanged files (.cef). Mass Profiler Professional (MPP), a software for bioinformatics data mining and chemometric analysis, was used for sample alignment and data filtering to obtain a data matrix of characteristic volatile compounds with good reproducibility. The resulting compounds were subjected to univariate analysis, principle component analysis, hierarchical clustering analysis and Venn diagram to reveal the differences among samples.



Experimental

Tea Samples

White tea samples included four different treatments, namely fresh white tea (FWT), control group white tea (CKWT), rapid aged white tea (RAWT), natural aged white tea (NAWT) and each treatment had three replicates samples. Primary white tea of all four treatments were made of the same variety "YingHong NO.9" based on the same manufacturing process. FWT was produced by sealing and storing primary white tea in a refrigerator at -20°C for 180 days. CKWT was obtained by sealing and storing primary white tea in a dry and well-ventilated storehouse for 180 days. RAWT was manufactured by storing unsealed primary white tea in an innovative rapid aging room for 180 days. NAWT was produced by sealing and storing primary white tea in a dry and well-ventilated storehouse for 12 years.



Figure 2. Four white teas with different treatments

SPME Conditions

3.5 g white tea sample was weighed in a glass vial and 10 mL boiling water was infused, followed by 10.0 μ L ethyl decanoate (0.2 μ g/ μ L in ethyl ether) as an internal standard. The vial was sealed and transferred into a 60 °C water bath for 5 min. The extraction was carried out at 60 °C for 40 min with a DVB/CAR/PDMS-50/30 μ m SPME fiber. The SPME fiber was desorbed for 4.5 min at 270 °C.

Table 1. GC/QQQ Operational Conditions.

| GC and MS Conditions | Value |
|----------------------------|------------------------------------|
| GC system | Agilent 7890B |
| Column | DB-5MS (60 m×0.32 mm×0.25 µm) |
| | 50 °C hold 3 min , at 5 °C /min to |
| Oven program | 250 °C hold 5 min |
| Carrier gas | Helium |
| Flow rate | 1.0 mL/min |
| Injection mode | Manual, SPME Fiber |
| Injection port temperature | 270 °C |
| Interface temperature | 280 °C |
| MS system | Agilent 7000D |
| lon source | EI, 70 eV |
| Ion source temperature | 230°C |
| Quadrupole temperature | 150 °C |
| Spectral Acquisition | Full scan, 35-500 m/z |

2

Figure 1. 7000D GC-MS/MS system

Data Extraction

Chromatographic peak extraction was done using the Masshunter Qualitative software by deconvolution. Cef files of each sample were obtained by Qualitative software and imported to MPP software for analysis. The total ion chromatograms of the four treatments of white tea are shown in Figure 3.

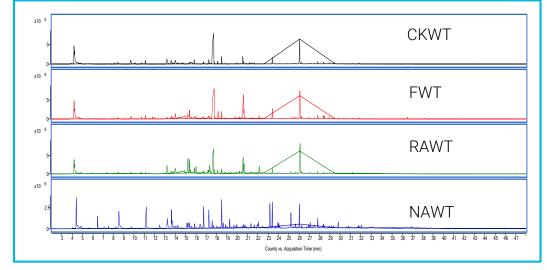



Figure 3. The total ion chromatograms of four white teas.

Data Filtering

All of the .cef files were imported into MPP software for peak alignment and data filtering, followed by statistical analysis. To qualify the repeatability and validity of these entities, frequency (frequency>60%) and coefficient of variability (CV < 25%) filters were applied to the target compounds. Next, ANOVA (p < 0.05) and fold change (FC \geq 2) were employed to pick out compounds that made significant differences on the aroma of these four white teas. Eventually, 164 entities were obtained as differential entities. By comparing mass spectra and RI with the information from NIST 14 library and standards, 40 entities were eventually identified as differential aroma compounds among the four white tea groups, including alcohols, aldehydes, ketones, esters, heterocylics and alkanes. The ID Browser function in MPP was used for compound identification by library searching (Figure 4).



Principle Component Analysis (PCA)

PCA analysis was performed based on the 40 identified compounds to investigate the effects of rapid aging technology on white tea aroma compounds in comparison with NAWT and FWT. As shown in Figure 5A, the first three principal components account for 97.96% of the total variance (38.80%, 31.02% and 28.14%, respectively). Obviously, the clear separation of RAWT from CKWT based on PC2 and PC3 (Figure 5A) indicates some significant effects of rapid aging technology on aroma compounds of white tea, and FWT, CKWT and NAWT are separated mainly based on PC1 (Figure 5B).

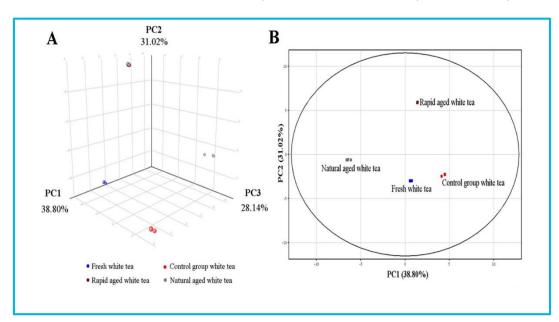


Figure 5. Principle component analysis of differential aroma compounds in four white teas. A. Scatter plots of first three principal components; B. Scatter plots of the first two principal components.

Hierarchical Clustering Analysis (HCA)

The dendrogram of HCA was applied to visualize differences of aroma compounds among four white teas based on the 40 identified compounds, as shown in Figure 6. Four white teas were divided into two groups and three white teas including FWT, CKWT and RAWT were in the first group. The first group was further divided into two groups by distance, and two white teas including FWT and CKWT were in the same group; RAWT was in an isolated group. Hence, it is shown that rapid aging technology did influence the aroma compounds by comparing RAWT with CKWT. Results of HCA were consistent with those of PCA, suggesting that the analysis methods and data processing in this study are reliable. To summarize, clear separation of these samples in PCA and uniform clustering results in HCA both suggest that GC-MS coupled with chemometrics analysis is a valid and accurate approach to discriminate different white teas produced by different aging methods.

3

| | 1 | | HN + Scan NS | | | | | 1 | 14 2000 | | | | | | | | | | | | | | | | |
|-------|-----------------|---|---------------------|-----------------|---------------|---|---|--|---|--|---------------------|-----------------------|------------------------|---|---------------------------------------|--|--|--|--|-------------------------------|--|---|--|--|-----|
| | 4- 12- 0- | | 29 (000 | #1.000 | | 83 0000 | | | 1 72 000 | | | | 10 | 1 | | 21.2000 | | 136 0000 | | | | | | | |
| | - A | a de | 30 Spectrar Diff | 1 4) | 4 | 10 1 | à d | 6 6 | 7 | Carm ve Mesee | l gl -Carge (m2) | 76 1 | do eda | 5 590 | 115 1 | do d | is de | the | ske ske | | | | | | |
| - Co. | | | | | | 0.000 | | - | | | | | | | | | | | | - | | | | | |
| 20 | | | | | | | | | | | | | | | | | | | | | | | | | |
| | - | | | | Labe | _ | | | | | | tiana | | | te tami | | ini Ve N | ana Khita Wa | Passe V.C. | | | Handle V M | | O faire V.C. I | |
| | Ged I W | | | | Labe | | 420 24 | word D | CE-1100 55 | | | tare | | 24 manual in | | u ⊈++ 5+ D+100 | 0046 V 44 M 85.22 | 100 (Dil) V 4 10.07 | | Naizyes T | 6+2.V # R1 V # 1 9655 | HagH V 41 555 | 045 V # 1 32 | D Source V m I UbSearch | |
| | GH - 14 | e | | | Labe | | | | | 95 | | tare | | | D- 0 | | | | D Positive | Max 2 12 00 5 1 1 | | 200 545 | | | - |
| | GH - 14 | 20 | | ad 15 2 Cyclion | oritoir 1 con | c . 3 metr/- | Cpd 10 21/2 penter | 0 Noranat ryb. (D. 1 | C94100 55 C94100 17.7 | 5 8 0 | | |) nety(2) | 24teamlel 6 | D 0 n/ 0 D 01 | 04100 94100 94100 | 85.22 85.83 35.56 | 98.07 142.19 164.1 | D Positive E Positive 2 Positive | Nav 2 12 00 10 1 1 1 | 1 2455 1 11734 1 25103 | 500 645 500 | 38 | UbSearch UbSearch UbSearch | - |
| | GH - 14 | 20 | | | oritoir 1 con | c . 3 metr/- | Cpd 10 21/2 penter | 0 Noranat ryb. (D. 1 | C94100 55 | 5 8 0 | | orten 1 one. | | 241eaptal. 6 Nora | D 0 n/ 0 D 01 | DH100 BH180 | 80.22 85.83 85.95 85.96 | 98.07 NG 19 194 1 194 1 | D Positive E Positive 2 Positive E Positive | 1 1 1 1 | 1 9655 1 17.734 1 22.103 1 12.005 | 900 645 900 990 | 30 | UbSearch UbSearch UbSearch | 1.0 |
| | GH - 14 | 20 | | | oritoir 1 con | C . 3 methyl i Internal altr | Cpd 10 21/2 penter d. rwith/1 a 80 A Hana | 0 Noranat nyl+, (C) (note: (C) (note: (C) (| C94180 17.7 C94180 17.7 T114180 201 NH203 13.5 SH1002 14.9 | 55 56 59 56 13 | | orten 1 one. | antiquete, | 24teased, 6 More (2 perceryl) - 6 | | 04100 94100 94100 | 85.22 85.83 35.56 | 98.07 142.19 164.1 | D Positive E Positive 2 Positive E Positive | 1 | 1 2455 1 11734 1 25103 | 500 645 500 | 30 | UbSearch UbSearch UbSearch | |
| | GH - 14 | 20 | | | oritoir 1 con | C a. 3 methyl i teorroi an Cali | Cpd 10 21/2 genter cl. mwRyl a 80: A Hana CCT 1 | 0 Noranat nyli (D) (niter (D) (niter polit (| CD-1100 5.5 C3+180 17.7 C11-1160 20.1 Therpoint 10.5 C4+1002 14.9 | 55 56 59 57 13 | | orten 1 one. | antiquete, | 24 teasine), il Mora (2 pontenyl), i methyl mater, i A Hananton a | 0 0 0 0 0 0 0 0 0 0 0 0 0 0 0 0 0 0 0 | 04100 94180 94180 81202 81202 81202 | 85 22 85 85 85 95 85 95 84 33 74 33 | 19.07 NG 19 194 1 194 1 194 0 194 1 | D Positive E Positive 2 Positive E Positive E Positive | 1 1 1 1 | 1 2455 1 17.736 1 21.103 1 12.035 1 14.912 | 500 645 500 990 990 | 30 | UbSearch UbSearch UbSearch UbSearch UbSearch | |
| 83838 | Cont IV | 20 | | | oritoir 1 con | C s. 3 meth/10 boarcait acr Case | Cpd 10 21/2 ponter d. mwRight a 80 A Hana Cpd 111 R | 0 Noranal nyle, (D) 1 mile: (D) 1 mile: (D) 1 mile: 404 0 | CD-1100 5.5 C3+180 17.7 C114160 201 herood 10.5 SH1000 14.9 | 55 36 03 13 13 | | orten 1 one. | ansi) and | 24 teasine), in Nors (2 poetery/b., i rustity/ rester, i 1. Heranton a Nersital Tiersital | | 00100 00100 00100 00100 00100 00100 | 80 22 85 83 85 95 84 33 94 33 74 34 84 94 | 98.57 NG 09 164 1 154 06 114 08 222 19 | D Positive E Positive 2 Positive E Positive E Positive E Positive | 1 1 1 1 | 1 2455 1 11754 1 25.403 1 12.805 1 12.805 1 14.914 1 14.914 1 25.805 | 500 645 500 990 899 509 | 33 51 61 44 40 70 70 | UbSearch UbSearch UbSearch UbSearch UbSearch UbSearch | |
| 83838 | Cent V | 0 22 35 36 36 | | | oritoir 1 con | C s. 3 meth/G teorroit atr Gail Carl 20 | Cpd 10 21/2 genter cl. methyl a 80 A Hans Cpt 11 M Cpt 111 M Hexand, 1 | 0 Noranat nyl+, (D)+ 1 miler, (D)+ 1 miler, (D)+ 1 miler, and 1 miler, | CSHIDO 55 CSHIDO 177 THIREO 201 HHIDO 201 SHIDO2 14 9 CSHIDO2 14 9 CSHIDE 203 | 25 36 37 37 38 38 38 38 38 38 38 38 | | orten 1 one. | ansis) acts), Hese | 24 teastel. More Kore (2 postoryl) - (rettyf ester, (4 Hererore e Nerokd are, 20 dirett | | 04100 94180 94180 94180 94180 94280 694280 694280 | 8522 8535 8556 8536 8639 8630 8630 8630 8630 8630 8630 8630 8630 | 98.07 NG 19 194 1 194 5 194 5 194 5 194 98 194 98 202 19 194 54 | D Positive E Positive E Positive E Positive E Positive E Positive E Positive | 1 1 1 1 | 1 9655 1 17.756 1 25.165 1 12.865 1 12.865 1 14.914 1 30.365 1 25.22 | 500 645 500 990 899 509 509 | 30 51 51 44 40 40 | UbSearch UbSearch UbSearch UbSearch UbSearch UbSearch UbSearch | |
| 83838 | Ged W | 0 20 00 76 76 76 | 2 | | oritoir 1 con | C s. 3 meth/G teorroit atr Gail Carl 20 | Cpd 10 212 ponter d. methol a BD A Hana Cpd 111 N Hexand, 3 3 Octomati | 0 Noranat ny6 (C) (miler (C) (miler (C) (miler and (mole and (mole and (mole and () mole and () mole and () mole and () miler () () () () () () () () () () | C9/100 55 C9/100 17 Th/100 21 Th/100 21 Th/100 10 5 GH/100 14 9 Th/000 25 3 C9/100 25 3 C9/100 25 3 C9/100 25 3 C9/100 25 3 | 25 56 03 13 13 70 70 77 | | orten 1 one. | ansis) acts), Hese | 24 teasing More (2 pontory) - (4 Heranov a Heranov Recition cover 23 direct (Coveral, 3 direct) | | 04100 94180 94180 94180 94200 09420 09420 09420 09420 | 85.22 85.85 85.95 85.95 84.33 84.33 84.34 85.96 83.3 | 1927 142 (19 142 (19 144 (19 144 (19 14) (19 14) (19 14) (19 15) (19) (19) (19) (19) (19) (19) (19) (19 | Positive | 1 1 1 1 | 1 9655 1 17.736 1 22.103 1 12.805 1 12.805 1 12.805 1 12.806 1 35.20 1 35.22 1 28.477 | 500 645 500 980 980 999 509 500 989 | 33 51 61 44 40 70 70 | Libberth Libberth Libberth Libberth Libberth Libberth Libberth Libberth | |
| 83838 | Ged W | 0 22 25 26 26 26 26 26 26 26 26 26 26 26 26 26 | 2 | | onten 1 ge | C a. 3 methyl a Gael Cael 20 Cael 20 Cael 20 | Cpd 10 21/2 genter cl. methyl a BD A Hans Cpd 111 IN Hexpre 1 2 Octownal Cpd N | 0 Noranat ny6 (D) 1 miler (D) 1 mole and 0 mole and 0 m | CSHIDO 55 CSHIDO 177 THIREO 201 HHIDO 201 SHIDO2 14 9 CSHIDO2 14 9 CSHIDE 203 | 55 56 55 56 56 56 56 56 56 77 77 79 | | orden i one. 3 Han | ensi) and Hest 3 | 24 teastel. More Kore (2 postoryl) - (rettyf ester, (4 Hererore e Nerokd are, 20 dirett | | 04100 94180 94180 94260 94260 05418 94260 05418 94260 05418 | 8522 8535 8556 8536 8639 8630 8630 8630 8630 8630 8630 8630 8630 | 98.07 NG 19 194 1 194 5 194 5 194 5 194 98 194 98 202 19 194 54 | 3 Poeline 8 Poeline 2 Poeline 8 Poeline 8 Poeline 9 Poeline 9 Poeline 9 Poeline 9 Poeline 9 Poeline | 1 1 1 1 | 1 9655 1 17.756 1 25.165 1 12.865 1 12.865 1 14.914 1 30.365 1 25.22 | 500 645 500 990 899 509 509 | 33 51 61 44 40 70 70 | UbSearch UbSearch UbSearch UbSearch UbSearch UbSearch UbSearch | |

Figure 4. ID Browser function in MPP for compound identification

Results and Discussion

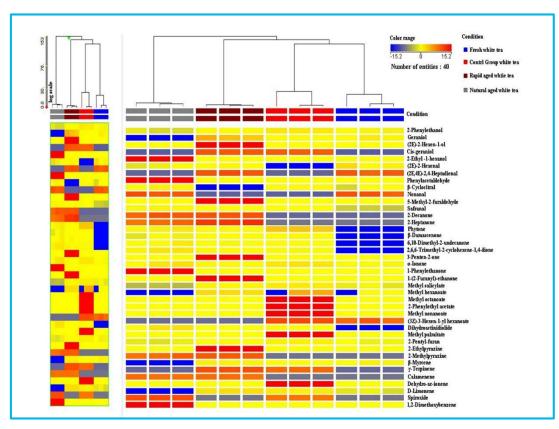
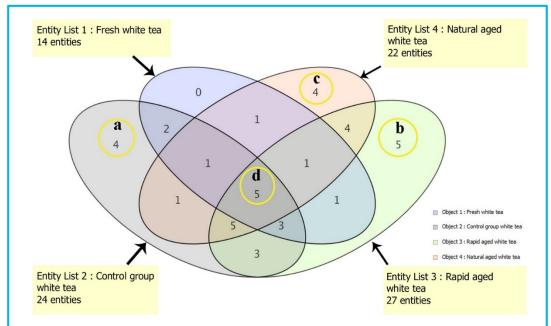


Figure 6. Hierarchical cluster analysis of four white teas.

Venn diagram

To visualize the possible logical relations among four white teas, a Venn diagram was created based on the 40 identified compounds (Figure 7). FWT and RAWT shared 10 aroma compounds; CKWT and RAWT shared 16 aroma compounds ; NAWT and RAWT shared 15 aroma compounds. In short, the Venn diagram showed significant difference in the constitution of volatile compounds among the four white teas. Circle **a** shows that there are 4 differential aroma compounds that exist only in CKWT. Figure 8 displays detailed information about these 4 differential aroma compounds. Circle **b** shows there are 5 compounds that exist only in RAWT, circle **c** that there are 4 compounds that exist only in NAWT, and circle **d** that there are 5 compounds that exist in all four white teas.



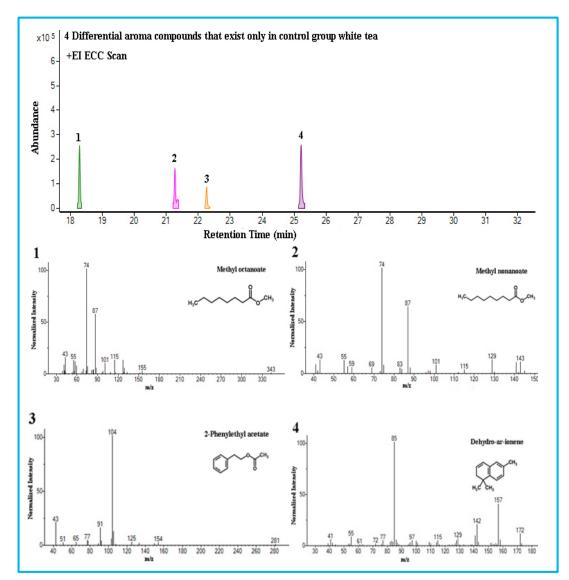


Figure 8. Four differential aroma compounds that existed only in control group white tea.

Conclusions

• A SPME and GC-MS method for profiling of four different treatment white teas has been developed.

- Clear separation was achieved among the four groups with PCA and HCA based on the 40 identified compounds via MPP.
- As rapid aging technology continues to get better at producing the effects of natural aging conditions, we speculate that it is a feasible way to produce aged white tea with similar aroma quality compared with natural aged white tea in a relatively short period.

References

¹ Dai, W., Xie, D., Lu, M., Li, P., Lv, H., Yang, C., Peng, Q.

Figure 7. Venn diagram of 40 differential aroma compounds in four white teas.

Zhu, Y., Guo, L., Zhang, Y., Tan, J., & Lin, Z. (2017). Food Research International, 96, 40-45.

² Lorenzo, C., Garde-Cerdán, T., Pedroza, M. A., Alonso, G. L., & Salinas, M. R. (2009). Food Research International, 42(9), 1281-1286.

For Research Use Only. Not for use in diagnostic procedures.



This information is subject to change without notice.

© Agilent Technologies, Inc. 2018