

# Application News

**Total Organic Carbon Analysis** 

### No. **070**

## **Quality Evaluation of Medical Devices Using TOC Solid Sample Measurement System**

Many medical devices such as bone connecting materials, artificial joints, and spinal fixations devices have been developed to respond to diverse needs in medical settings. Safety is critical, as these devices are implanted directly in the human body, and high quality standards are applied to these products. Therefore, as the final quality test in the production process, an efficient method for confirming cleanliness has been required.



Because the TOC-L total organic carbon (TOC) analyzer and SSM-5000A solid sample combustion unit utilize direct combustion of solid samples, troublesome extraction work is not necessary, and measurements can be performed with a high recovery rate/sensitivity. In this study, medical devices were prepared as samples, and their cleanliness was verified by measuring the total carbon adhering to the devices by using the abovementioned system. Products can be checked quickly and easily if any chemicals or detergents used in the production process are remained.

Y. Ikezawa

### **■** Preparation of Samples (Medical Devices)




Fig. 1 Medical Device A




Fig. 2 Medical Device B

Medical device A was divided into a threaded part and unthreaded (smooth) part, which were cut to lengths of approximately 3 cm and placed in respective sample boats. Due to the small diameter of medical device B, the number of 3 cm cut samples placed in the sample boat (in this measurement, 10 samples) was decided corresponding to the total weight and carbon content.



### Direct Combustion Method Using TOC Solid Sample Measurement System

- Does not require extraction or other pretreatment, and has a high recovery rate and sensitivity.
- ✓ Does not require chemicals.
- ✓ Quick measurement time of approximately 5 min.
- ✓ Sample boat is reusable.

### ■ TOC Solid Sample Measurement System

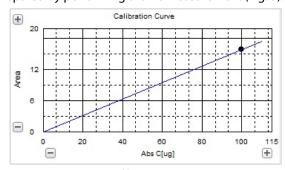
The TOC solid sample measurement system, comprising the TOC-L total organic carbon analyzer and SSM-5000A solid sample combustion unit, quantifies the organic content of a solid sample by combustion oxidation of the organic matter in the sample and detection of the formed carbon dioxide (CO<sub>2</sub>). Since residual organic matter can be measured by direct combustion of the sample, quick and simple organic analysis without extraction or other troublesome pretreatment processes is possible. Table 1 shows the measurement conditions.

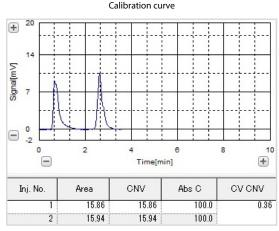
#### **Table 1 Measurement Conditions**

Analyzer : TOC solid sample measurement system TOC-L<sub>CPH</sub> total organic carbon analyzer + SSM-5000A solid sample combustion unit (Cell switching valve set: Specification A) Cell lenath : Short cell SSM carrier gas Oxygen gas, 400 mL/min Combustion catalytic oxidation TC oxidation (Combustion temperature: 900 °C) method Measurement item TC (Total carbon) Calibration curve One-point calibration curve using 0.1 % C alucose solution

### Preparation of Calibration Curve

 $100\,\mu L$  of a 0.1 % C (carbon concentration: 0.1 %) glucose solution was added to heat-treated ceramic fiber in the sample boat, and the calibration curve was prepared by performing the TC measurement (Fig. 3).





Measurement of calibration curve with 100  $\mu L$  of 0.1 % C glucose solution

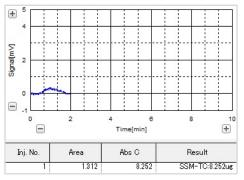
Fig. 3 Measurement Data of Calibration Curve

#### **■** Results of Sample Measurement

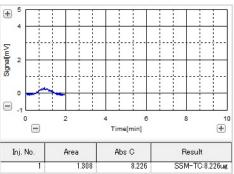
Table 2 shows the measurement results of medical device A (threaded, smooth) and medical device B, and Fig. 4 shows the peak data obtained by the measurements. As demonstrated here, the total carbon remaining in medical devices can be quantified reliably regardless of the sample shape if the TOC solid sample measurement system is used.

**Table 2 Measurement Results** 

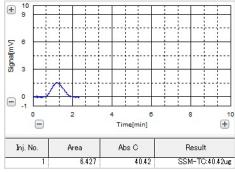
Sample name	Total carbon (µgC)
Medical device A-1 (Smooth)	8.252
Medical device A-2 (Threaded)	8.226
Medical device B	40.42



Medical device A-1 (Smooth)



Medical device A-2 (Threaded)



Medical device B

Fig. 4 Measurement Data

**⊕** SHIMADZU

Shimadzu Corporation

www.shimadzu.com/an/

For Research Use Only. Not for use in diagnostic procedures

This publication may contain references to products that are not available in your country. Please contact us to check the availability of these products in your country.

The content of this publication shall not be reproduced, altered or sold for any commercial purpose without the written approval of Shimadzu. Shimadzu disclaims any proprietary interest in trademarks and trade names used in this publication other than its own. See <a href="http://www.shimadzu.com/about/trademarks/index.html">http://www.shimadzu.com/about/trademarks/index.html</a> for details.

The information contained herein is provided to you "as is" without warranty of any kind including without limitation warranties as to its accuracy or completeness. Shimadzu does not assume any responsibility or liability for any damage, whether direct or indirect, relating to the use of this publication. This publication is based upon the information available to Shimadzu on or before the date of publication, and subject to change without notice.

First Edition: Jul 2018