# Application Note: ANCCSHACIDS

# Analysis of Haloacetic Acids and Dalapon in Water by GC-MS Using TraceGOLD<sup>™</sup> TG-5MS with SafeGuard GC Column

Anila I Khan, Thermo Fisher Scientific, Runcorn, Cheshire, UK

# Key Words

- TraceGOLD TG-5SiIMS with SafeGuard
- Haloacetic acids (HAA)
- Dalapon
- Liquid-liquid extraction
- Derivatization
- EPA method 552
- Guard Column

# Abstract

The performance and suitability of using an ultra low bleed sylarylene stationary phase (similar to 5 % phenyl methylpolysiloxane) GC column with an integrated guard column is evaluated for the identification of haloacetic acids and dalapon in water. This method can provide a confirmational identification using EPA method 552.2

### Introduction

US EPA method 552 is an analytical method used for determining the presence of haloacetic acids (HAA) and dalapon (an acidic herbicide) in drinking water. The US EPA method 552.2 usually involves a liquid-liquid extraction step followed by derivatization of analytes. This analysis is usually performed using an electron capture detector (ECD) which is selective towards halogenated compound. However, in this case an alternative detector, a mass spectrometer was used to determine HAA and dalapon at 250 ppb in water in SIM mode.

The analysis of HAA and dalapon according to the EPA method 552 was performed on a TRACE<sup>TM</sup> GC coupled to a Thermo Scientific single quadrapole ISQ mass spectrometer.

The analytical column selected for this analysis was a Thermo Scientific ultra low bleed phase TraceGOLD TG-5SilMS with Safeguard column. This column chemistry is equivalent to that specified in the EPA method 552.2. The SafeGuard format is a continuous length of phased analytical column (similar to 5 % phenyl methylpolysiloxane) with an un-phased integrated guard column. The SafeGuard column protects the analytical column from degradation when harsh derivatization reagents are used and thereby extends the lifetime of the analytical column. This column format eliminates the potential for leaks at the point of connection and makes it desirable for use with a mass spectrometer.

The suitability and the performance of this method was demonstrated using a TraceGOLD<sup>TM</sup> TG-5SilMS 30m x 0.25 mm x 0.25  $\mu$ m GC column with 10 m SafeGuard.



# **Experimental Details**

Consumables		Part Number
Column:	TraceGOLD TG-5SiIMS 30 m x 0.25 mm x 0.25 µm (with 10m SafeGuard)	26096-1421
Septum:	BTO, 17 mm	31303211
Liner:	FOCUS Splitless liner, 5 x 8 mm	45350033
Column ferrules:	100% Graphite ferrules for TRACE injector 0.1-0.25 mm ID	29053488
Colum ferrules:	Graphite/vespel for transfer line 0.1-0.25mm ID	29033496
Injection syringe:	10 µL Fixed needle syringe for a TriPlus Autosampler	36500525
Thermo Scientific Chroma amber Micro+ vials	col 9mm screw 0.3mL fixed insert	03-FISV (A)
Thermo Scientific Chroma Silicone/PTFE septa	col 9mm screw caps with	9-SC(B)-ST101

Sample Handling Equipment	Part Number
Thermo Scientific Reacti-Therm III Heating/stirring Module	TS-18823
Thermo Scientific Reacti-Vap III Evaporator	TS-18826
Thermo Scientific Reacti-Vap block	TS-18814
Thermo Scientific Reacti-Vial reaction vials 10 mL	TS-13225
Thermo Scientific 2 mL amber vial and screw tops	60180-565
Chamicala and Pagganta	Port Numbo

chemicals and Reagents	Part Number
Fisher Scientific HPLC grade Methyl tert-butyl ether (MTBE)	M/4496/17
Fisher Scientific HPLC grade water	W/0106/17
Fisher Scientific HPLC grade Methanol	M/4056/17
Fisher Scientific HPLC grade Sulfuric acid	S/9220/PB08



Extraction:	2 mg of ammonium chloride was added to 20 mL water. The solution was spiked with 10 µg/mL and 250 ng/mL of dalapon and HAAs listed in Table 1 in water. The pH of the solution was then adjusted to less than 0.5 with concentrated sulfuric acid followed by an immediate addition of 8 g of sodium sulfate. 2 mL of methyl tert-butyl ether (MTBE) was then added and phase separation was allowed.
Derivatization:	Approximately 1.5 mL of the MTBE layer was transferred to a Reacti-vial containing a magnetic stirrer followed by the addition of 0.5 mL of 10% sulfuric acid/methanol. The Reacti-vial was capped and placed in the Reacti-therm for 2.5 hours at 50 °C. The reaction was quenched with 2 x 1 mL of saturated sodium bicarbonate and after phase separation, a 500 $\mu$ L of aliquot was transferred to 2mL vial.

#### **Separation Conditions**

Instrumentation:	Thermo Scientific TRACE GC Ultra	
Carrier gas:	Helium	
Split flow:	10 mL/minute	
Column flow:	1.2 mL/minute, Constant flow	
Oven temperature:	40 °C (1 minute), 5 °C/minute, 135 °C (1 minute	
Injector type:	Split/Splitless	
Injector mode:	Split	
Split ratio:	10:1	
Injector temperature:	220 °C	

#### **MS** Conditions

Thermo Scientific ISQ GC Single Quadrupole Mass Spectrometer
260 °C
230 °C
El
70 eV
3.2 min
35-300 amu full scan dwell time 0.25 second

#### **Injection Conditions**

Instrumentation:	Thermo Scientific TriPlus Autosampler
Injection Volume:	2 µL
Pre and Post Injection Dwell Time:	5 seconds

#### **Data Processing**

Software: Thermo Scientific XCaliburTM

#### Results

The separation of HAAs and dalapon in water was achieved using a TG-5SilMS with SafeGuard GC column (Figure 1). Extraction and derivatization of the HAA and dalapon in water was performed following EPA method 552.2. MS analysis was performed in SIM and m/z 59 was used for peak identification. This ion is commonly found in the derivatized forms of HAA and dalapon.

Peak tailing can often be observed when derivatized strong acids interact with a low polarity chromatographic GC column. This low bleed stationary phase (TraceGOLD TG-5SilMS) incorporates phenyl groups into the polymer backbone, which gives an outstanding inertness to derivatized strong acids. In addition, the integrated guard column (SafeGuard) refocuses analytes onto the stationary phase of the analytical column, giving a sharper peak shapes and improved sensitivity to analytes of <250 ng/mL. The SIM chromatogram of HAA and dalapon at 250 ng/mL is shown in Figure 2.

The components identified with their retention times is displayed in Table 2. Three sample extractions and derivatization of HAA and dalpon in water were performed at 250 ng/mL concentration level. No internal standard was added and relative standard deviation was determined based on the peak areas of the analytes. This was found to be in the range of 8-18%.

The TraceGOLD TG-5SilMS with SafeGuard gives an outstanding peak shapes and separation for HAA and dalapon in water according to the EPA method 552.2.

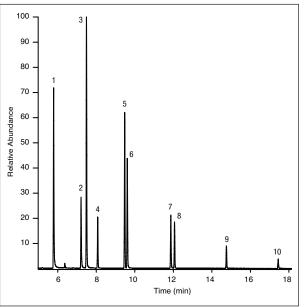
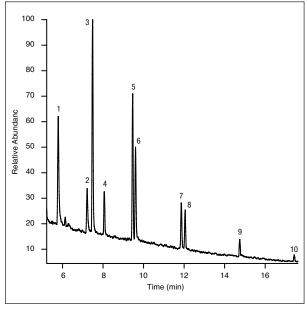
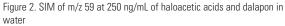


Figure 1. The chromatogram of m/z 59 extracted from 50-300 amu full scan at 10  $\mu$ g/mL of haloacetic acids and dalapon in water





Peak Number	Compound	Abbrev	Tr/min	%RSD (n=3)
1	Monochloroacetic acid	MCAA	5.79	14
2	Monobromoacetic acid	MBAA	7.21	18
3	Dichloroacetc acid	DCAA	7.48	15
4	Dalapon	-	8.06	13
5	Trichloroacetic acid	TCAA	9.46	10
6	Bromochloroacetic Acid	BCAA	9.60	14
7	Dibromoacetic acid	DBAA	11.86	12
8	Bromodichloroacetic acid	BDCAA	12.05	14
9	Chlorodibromoacetic acid	CDBAA	14.75	9
10	Tribromoacetic acid	TBAA	17.44	8

Table 1.Peak identification and extraction for haloacetic acids and dalapon at 250  $\ensuremath{\text{ng}}\xspace$ 

# Conclusions

The TraceGOLD TG-5SilMS column with SafeGuard demonstrated excellent performance for the analysis of HAA and dalapon with minimum peak tailing of analytes. The excellent separation acheived by the TG-5SilMS with SafeGuard GC column would also be applicable to ECD detection as stated in the EPA method 552. The SafeGuard provides an added protection to the analytical column by extending the column lifetime.

# Reference

[1] EPA Method 552.2, Determination of haloacetic acids and dalapon in drinking water by liquid-liquid extraction, derivatization and gas chromatography with electron capture detection. In addition to these offices, Thermo Fisher Scientific maintains a network of representative organizations throughout the world.

#### North America USA and Canada +1 800 332 3331

Europe France +33 (0)1 60 92 48 34 Germany +49 (0) 2423 9431 -20

+49 (0) 2423 9431 -20 or -21 <u>Unit</u>ed Kingdom

+44 1928 534110

**Asia Japan** +81 3 5826 1615

China +86-21-68654588 or +86-10-84193588 800-810-5118

**India** +91-22-6742 9494

Thermo Fisher Scientific Australia Pty Ltd 1300 735 292 (free call domostic)

#### Thermo Fisher Scientific New Zealand Ltd 0800 933 966 (free call domestic)

**All Other Enquiries** +44 (0) 1928 534 050

#### Technical Support

North America 800 332 3331 Outside North America

#### www.thermoscientific.com/chromatography

© 2012 Thermo Fisher Scientific Inc. All rights reserved. All trademarks are the property of Thermo Fisher Scientific Inc. and its subsidiaries. Specifications, terms and pricing are subject to change. Not all products are available in all countries. Please consult your local sales representative for details.

