

TOC-L Total Organic Carbon Analyzer + SSM-5000A Solid Sample Combustion Unit



# **Evaluation of CO<sub>2</sub> Fixation by Enhanced Weathering**

Minako Tanaka

#### **User Benefits**

- The inorganic carbon (IC) content analysis with TOC solid sample measurement system enables the quantitation of CO<sub>2</sub> fixed as carbonate in rock easily.
- ◆ The measurement requires just 6 to 8 minutes per sample.
- Measure sample quantities up to 1 g to minimize effects from uneven distribution within samples.

## Introduction

Achieving carbon-neutrality will require implementing a wide variety of CO<sub>2</sub> emission reduction measures. As part of such efforts, negative emissions technologies (NETs) for absorbing CO<sub>2</sub> gas emissions are being researched. NETs achieve net-negative CO<sub>2</sub> emissions by using direct air capture (DAC), biological functions, or other technologies to capture, absorb, fix, and store CO<sub>2</sub> gas.

An example of NETs is the research on enhanced weathering that absorbs  $CO_2$  gas from the atmosphere by grinding mineral ore or other rock material into powder to increase its surface area and then artificially inducing the weathering process to convert  $CO_2$  gas into carbonate. In order to evaluate such enhanced weathering technology, the quantity of  $CO_2$  absorbed by conversion to carbonate by the rock or other material must be quantitated.

This article describes using TOC solid sample measurement system to determine the quantity of  $CO_2$  of carbonate, a component of rock, by measuring the quantity of inorganic carbon (IC).

#### TOC Solid Sample Measurement System

The solid sample TOC analyzer system (Fig. 1), which was configured with TOC-L total organic carbon analyzer and SSM-5000A solid sample combustion unit, quantitates the carbon content in solid samples by detecting the carbon dioxide generated from combustive oxidation or acidification. Since the system can measure both the total carbon (TC) content and the inorganic carbon (IC) content values, the total organic carbon (TOC) content can be determined based on the difference between the TC and IC values.

Although the inorganic carbon content can also be determined by thermal analysis, titration of a hydrochloric acid solution, or other methods, these require significant time and effort and can only measure small sample quantities, which can result in skewed results from uneven distributions in the samples. By using the TOC solid sample measurement system, samples can be analyzed quickly, easily, and accurately by simply weighing the samples in a sample boat and directly loading the boat into the system. Furthermore, the system can analyze sample quantities up to 1 g, which minimizes the effects of uneven distributions within samples.


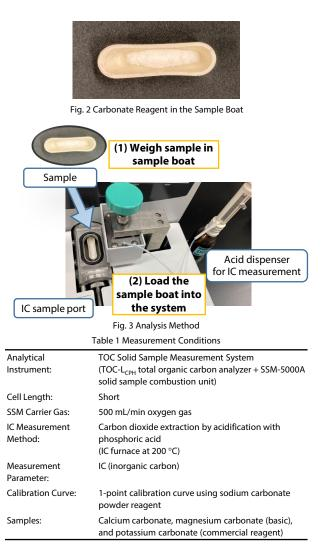


Fig. 1 TOC Solid Sample Measurement System

#### Analysis Method

In this report, commercial carbonate reagents (Fig. 2) were used as enhanced weathering samples. Samples of approximately 30 to 50 mg were weighed in the sample boats. The sample boats were then loaded into the system, as shown in Fig. 3, and a specialized dispenser was used to drip phosphoric acid onto them for IC measurement. Then the sample boat was loaded into the IC furnace and the IC content was measured. Because commercial reagents were used for the samples, they were in a powdered form, but samples in solid form, such as rocks or mineral ore, would need to be finely ground beforehand and be as uniform as possible. Samples with larger particles may cause longer or nonuniform reactions, which could affect the measurement accuracy. The measurement conditions are listed in Table 1.



# ■ Calibration Curve

The analyzer was calibrated by placing powdered sodium carbonate reagent (11.3 % carbon) in a sample boat and measuring the IC content. The measurement data is shown in Fig. 4.

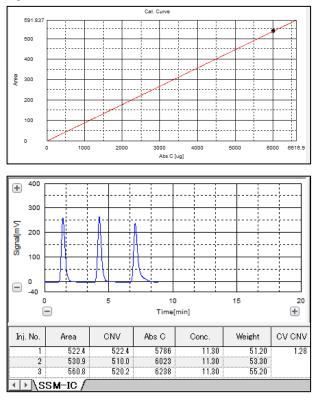
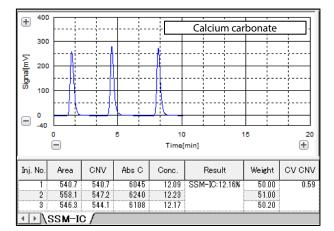


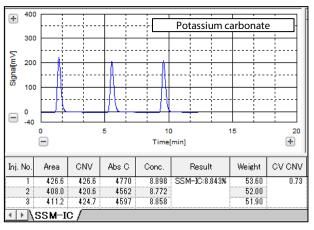
Fig. 4 Calibration Curve Measurement Data

### Measurement Results

The results from measuring the reagent samples of calcium carbonate, magnesium carbonate (basic), and potassium carbonate, the main constituents of stones and rocks, are listed in Table 2, with the corresponding measurement data shown in Fig. 5. Recovery rates were determined from the IC measurement value and the theoretical value for each sample, assuming a 100 % recovery rate of sodium carbonate measured for the calibration curve. Recovery rates of approximately 100 % were achieved for all sample measurement results, which confirmed that IC concentrations were measured with good accuracy.

Table 2 Measurement Results			
Sample	IC Conc. (%) Measureme nt Value	IC Conc. (%) Theoretical Value	Recovery Rate (%)
Sodium Carbonate	_	_	100
Calcium Carbonate	12.2	12.0	101
Potassium Carbonate	8.84	8.69	102
Magnesium Carbonate (Basic)	10.0	10.1	99.0





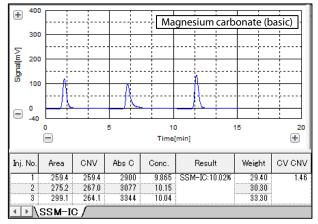


Fig. 5 Sample Measurement Data

#### Conclusion

The results confirmed that the TOC solid sample measurement system can accurately measure concentrations of inorganic carbons (IC) in various carbonate. The quantity of CO<sub>2</sub> present in mineral ore or other rock materials can be evaluated by converting the respective IC concentration values into CO<sub>2</sub> concentration values. In consequently, the TOC solid sample measurement system is useful for testing and researching CO<sub>2</sub> fixation technology.



Shimadzu Corporation

www.shimadzu.com/an/

#### For Research Use Only. Not for use in diagnostic procedures.

01-00559-EN First Edition: Jun. 2023

This publication may contain references to products that are not available in your country. Please contact us to check the availability of these products in your country. The content of this publication shall not be reproduced, altered or sold for any commercial purpose without the written approval of Shimadzu.

See http://www.shimadzu.com/about/trademarks/index.html for details. Third party trademarks and trade names may be used in this publication to refer to either the entities or their products/services, whether or not

they are used with trademark symbol "TM" or "®". Shimadzu disclaims any proprietary interest in trademarks and trade names other than its own

The information contained herein is provided to you "as is" without warranty of any kind including without limitation warranties as to its accuracy or completeness. Shimadzu does not assume any responsibility or liability for any damage, whether direct or indirect, relating to the use of this publication. This publication is based upon the information available to Shimadzu on or before the date of publication, and subject to change without notice.