

Application News

# EDX-7200 New Primary Filter - Quantitative Analysis of Titanium Dioxide in

Aya Urushizaki

**Antibacterial Coatings -**

## **User Benefits**

- EDX-7200 can nondestructively analyze coatings.
- The amount of titanium dioxide can be determined by thin-film FP method.
- The new primary filter is effective for analyzing Ti to Co (energy range: 4~8 keV).

### Introduction

With growing interest in hygienic products, various antibacterial products have recently been developed. Due to titanium dioxide's relative safety and photocatalytic capability, titanium dioxide coatings are being applied as antibacterial coatings in both indoor and outdoor products. However, there is also concern that the coating may come off as a result of rubbing or wiping with a solvent like alcohol.

Energy Dispersive X-ray Fluorescence Spectroscopy (EDX) is effective at measuring titanium dioxide coatings because it does not require cumbersome sample preparation and can analyze samples nondestructively. The newly launched EDX-7200 comes standard with a series of primary filters that are effective for trace element analysis, and the newly installed filter is especially effective for the analysis of Ti to Co.

In this application note, we present examples of titanium dioxide photocatalytic coatings applied on resins and subsequently analyzed for coating amount before and after wiping with chlorine disinfectant and alcohol.

#### New primary filter

The use of primary filters can reduce characteristic and continuous X-rays scattered from X-ray tubes. The filters are useful for analyzing trace elements because of their ability to increase signal to noise. Fig. 1 shows the profile comparison of trace elements in oil with and without the EDX-7200's new primary filter (#5).

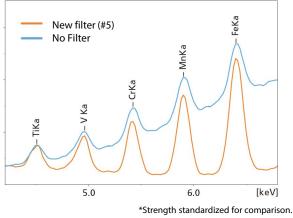


Fig. 1 Profile Comparison of Trace Elements in Oil

#### Sample

Four samples were prepared as shown in Table 1. Fig. 2 shows the appearance of sample A.

Table 1 Sample Summary				
Sample name		Preprocessing content		
Sample A	:	Titanium dioxide photocatalytic coatings applied to polypropylene (PP) sheets		
Sample B	:	Wipe sample A with chlorine-based disinfectant		
Sample C	:	Wipe sample A with ethanol		
Uncoated sample :		PP sheet only		




Fig. 2 Appearance of Sample A

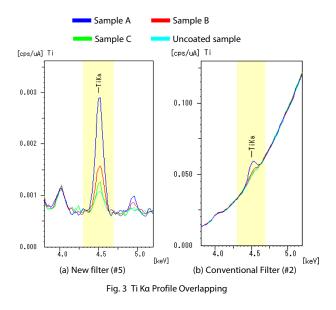
#### ■ Sample

The samples were placed and measured in such a way that they were directly irradiated with X-rays on the coating surface without any pretreatment.

Energy Dispersive X-ray Fluorescence Spectrometer EDX-7200

# ■ Ti profile

Samples A-C and uncoated sample were measured using the newly installed primary filter (#5). For comparison, we also performed measurements using a conventional filter (#2), which is also effective for analyzing trace amounts of Ti. Overlapped profiles are shown in Fig. 3 (a) and (b). It is evident that the signal to noise ratio of trace Ti is significantly higher on filter (#5) compared to filter (#2).



## Detection Lower Limit

Table 2 shows the results of the coated sample measured 10 times using both the new filter (#5) and the conventional filter (#2). The titanium dioxide  $(TiO_2)$  coating amount was determined using the film FP method. From the standard deviations obtained, the detection limits for each filter are 0.0045  $\mu$ g/cm<sup>2</sup> for the newly installed filter (#5) and 0.0132  $\mu$ g/cm<sup>2</sup> for the conventional filter (#2). These results indicate that the newly installed filter (#5) is effective for measuring trace amounts of Ti.

Table 2 Repeatability of	f the uncoated sample
--------------------------	-----------------------

		[µg/cm²]
n	New filter (#5)	Conventional Filter (#2)
1	0.032	0.030
2	0.031	0.033
3	0.033	0.028
4	0.033	0.024
5	0.030	0.025
6	0.033	0.035
7	0.035	0.027
8	0.032	0.031
9	0.033	0.021
10	0.031	0.031
Mean	0.032	0.029
Standard deviation (o)	0.0015	0.0044
Lower detection limit (3o)	0.0045	0.0132
		1

## Quantitative analysis results

Quantitative analysis results of  $TiO_2$  coating on samples A-C are shown in Table 3. The uncoated sample also contained trace amounts of Ti and therefore blank correction was performed to subtract the contribution from the uncoated sample. The results are shown in Table 3.

Table 3 Quantitative Analysis Results [µg/cm <sup>2</sup>				
Sample name	Adhesion amount of TiO <sub>2</sub>			
Sample A	0.121			
Sample B	0.033			
Sample C	0.005			

# ■ Conclusion

Titanium dioxide photocatalytic coatings applied to PP sheets were evaluated by EDX for TiO<sub>2</sub> adhesion before and after wiping. From the results, it is clear that most of the coating material was removed by wiping.

Primary filters are effective for trace element analysis. The use of a new filter on the EDX-7200 allowed sensitive analysis of trace Ti before and after wiping.

# Measurement conditions

Table 4 Quantitative Analysis Results						
Equipment	:	EDX-7200				
Element	:	<sub>22</sub> Ti				
Analysis group	:	Quantitative				
Analytical method	:	Thin film FP method				
Detector	:	SDD				
X-ray tube ball	:	Rh target				
Tube voltage	:	30 [kV]				
Tube current	:	Auto [µA]				
Collimator	:	10 [mmφ]				
Primary filter	:	#5 (#2)				
Atmosphere	:	Air				
Integration time	:	300 sec				
Deadtime	:	Up to 30 (%)				



For Research Use Only. Not for use in diagnostic procedures.

01-00202-EN First Edition: Mar. 2023

This publication may contain references to products that are not available in your country. Please contact us to check the availability of these

products in your country. The content of this publication shall not be reproduced, altered or sold for any commercial purpose without the written approval of Shimadzu. See <u>http://www.shimadzu.com/about/trademarks/index.html</u> for details. Third party trademarks and trade names may be used in this publication to refer to either the entities or their products/services, whether or not

Shimadzu Corporation www.shimadzu.com/an/

they are used with trademark symbol "TM" or "@". Shimadzu disclaims any proprietary interest in trademarks and trade names other than its own

The information contained herein is provided to you "as is" without warranty of any kind including without limitation warranties as to its accuracy or completeness. Shimadzu does not assume any responsibility or liability for any damage, whether direct or indirect, relating to the use of this publication. This publication is based upon the information available to Shimadzu on or before the date of publication, and subject to change without notice.