


Quick Reference Guide


TwisTorr 804 FS Turbo Pump Foreline Flange Quick Reference

Installation instructions


The TwisTorr 804 FS is designed to be operated with a KF25 or a KF40 foreline flange. While the KF40 flange is already installed in the system, the KF25 can be installed with a few simple operations, described below.



Turn the pump upside down and remove screw from its location



Remove foreline flange from the pump






Make sure the o-ring is intact, and then install the provided foreline flange (PN X3511-68001) on the pump



Place the screw back into place (use a 1.5 Nm torque)



Visit the product web page:

https://www.agilent.com/en/product/vacuum-technologies/turbo-pumps-controllers/turbo-pumps/twistorr-804-fs-turbo-pump

Please contact Agilent Customer Service for more information:

Americas: vpl-customercare@agilent.com
Europe: vpt-customercare@agilent.com
China: vpc-customerservice@agilent.com
Other countries: vpt-customercare@agilent.com

This information is subject to change without notice.

© Agilent Technologies, Inc. 2021 Published in Italy, July 1st, 2021 X3511-90000-9-PUI rev. A.00