# 

### 1. Introduction

Perchlorate is considered toxic in that it may cause dysfunction of the thyroid gland and may lead to a reduction of thyroid hormones. Despite current lack of regulation at federal level, there are several states where perchlorate needs to be monitored in drinking water to ensure compliance with the corresponding Maximum Contaminant Levels. A few perchlorate determination methods have been developed by the U.S. Environmental Protection Agency (EPA). EPA Method 332.0 is one of the most sensitive methods using suppressed ion chromatography coupled with mass spectrometry.

In this study, an IC-MS method was developed using a novel electrolytically regenerated anion suppressor as a part of a modular IC system coupled with a LC-MS 2020 single quadrupole MS to achieve higher sensitivity and selectivity for perchlorate determination in drinking water. Both conductivity detection (CDD) and MS with electrospray ionization (ESI) are used in the method. The CDD is used to monitor the column effluent, only the perchlorate fraction is directed to MS via a divert value. Two predominant perchlorate ions are  ${}^{35}Cl^{16}O_{4}$  and  $^{37}Cl^{16}O_{4}$  with m/z are 99 and 101, respectively. Selected ion monitoring (SIM) of both ions was used in the method. The system produced linear response with coefficient of determination greater than 0.9999 from concentration of 0.25 ppb to 20 ppb. This study demonstrated the robust and reliable performance of the novel modular IC-MS for the determination of perchlorate in drinking water.

# 2. Experimental

Experiments were performed using a modular Shimadzu Prominence IC system with built-in electrolytically regenerated suppressor and a single quadrupole mass spectrometer detector (LCMS-2020) with ESI interface.



Prominence IC and LCMS-2020

# Determination of Perchlorate in Drinking Water using Suppressed Anion Chromatography **Coupled with Single Quadrupole MS**

Hui Guo, PhD; Ruth Marfil-Vega, PhD, Eberhardt Kuhn, Ph.D. Shimadzu Scientific Instruments, Inc.

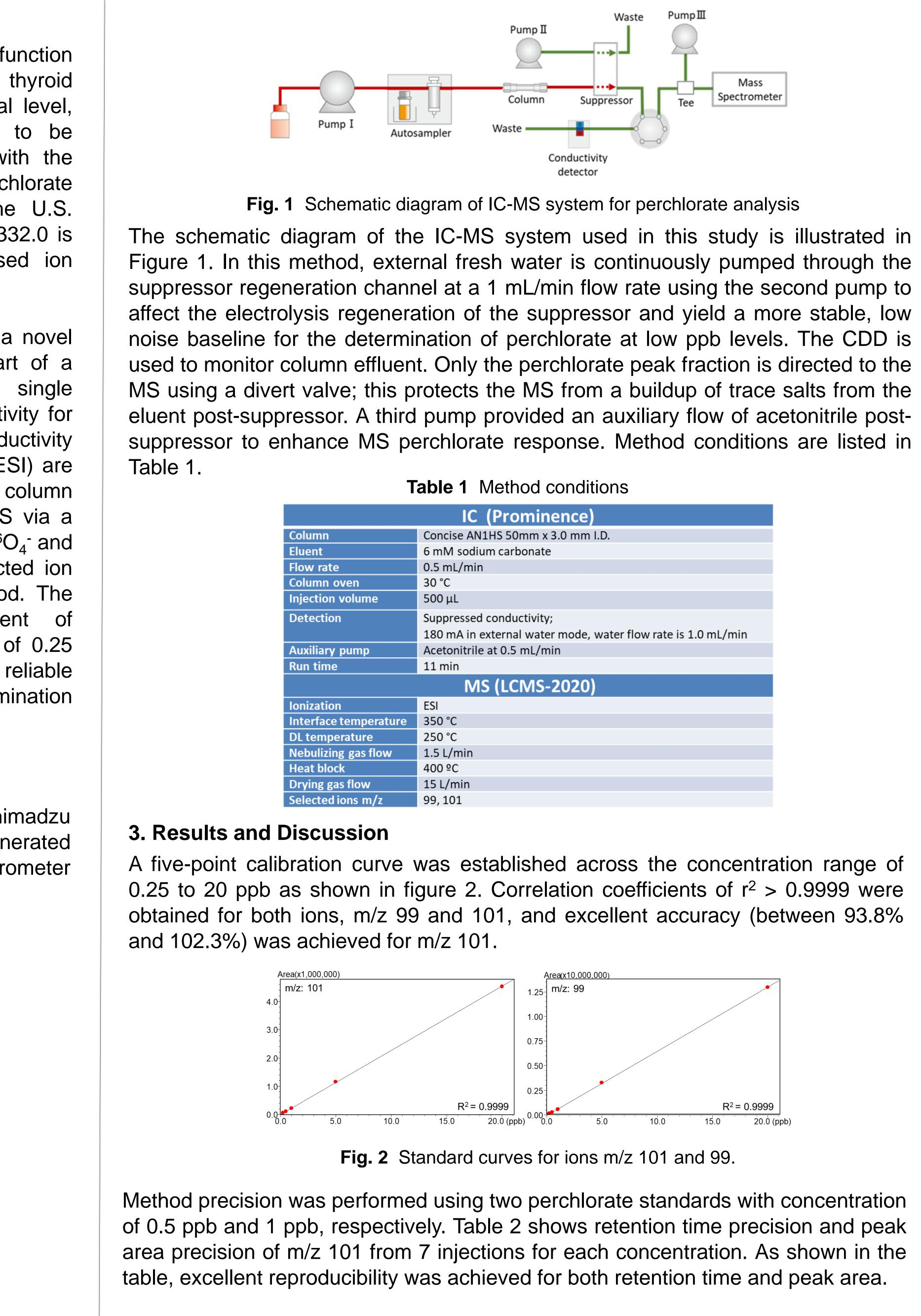


Table 2 also shows the area count ratio of m/z 99 to 101 are 2.74 and 2.65 for 0.5 and 1 ppb perchlorate standard, respectively. The results shown in the table meet the area count ratio requirement for confirmation of perchlorate outlined in EPA 332.0 (range: 2.31-3.85). The performance and accuracy of the method were investigated by spiking perchlorate standards of 2 ppb and 10 ppb concentration into blank water. 96% recovery was obtained from spiking 2 ppb standard. A recovery of 99.3% was obtained from spiking 10 ppb standard.

ClO <sub>4</sub> <sup>-</sup> Standard (ppb)	Tr Precision (%RSD)	Area Precision (%RSD)	Area count ratio m/z 99 to 101
0.5	0.25	3.79	2.74
1	0.06	0.92	2.65

Figure 3 shows a chromatogram of laboratory tap water using the method developed in this study. Panel A is the chromatogram from the conductivity detector. As shown in panel A, the most common anions in the water including fluoride, chloride, nitrite, bromide, nitrate, phosphate and sulfate quickly coeluted in 4 minutes in the analysis. Divert flow to the MS started at 5.5 minutes, perchlorate was eluted at 7.4 min and detected by MS as shown in panel B. The presence of perchlorate (m/z 99 and 101) ions were monitored as shown in panel C. The area count ratio of m/z 99 to 101 in this analysis is 2.74, the value confirmed perchlorate elution. Perchlorate m/z 101 is used for the quantitative analysis. The concentration of perchlorate quantified in the laboratory water was 0.315 ppb.

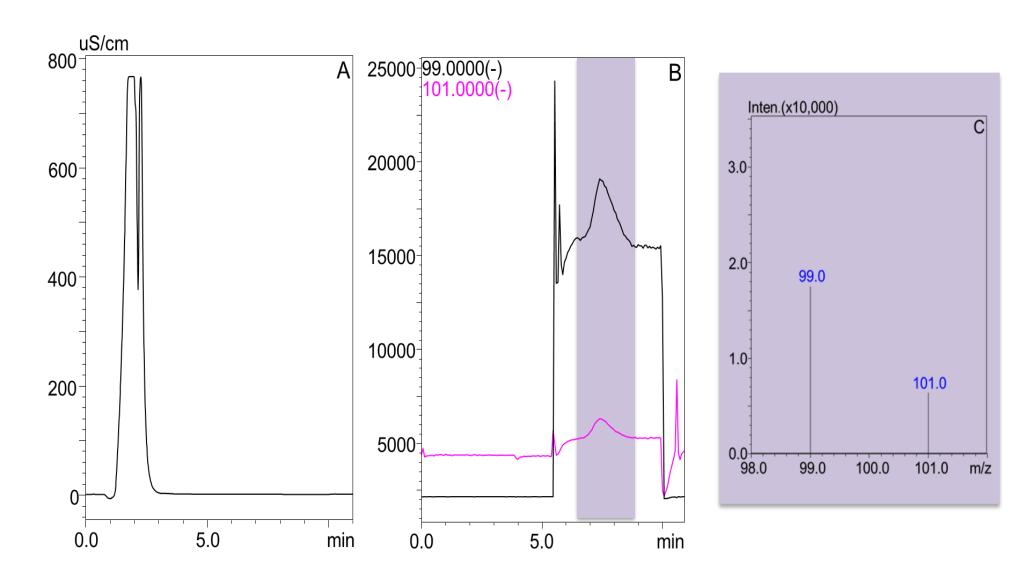
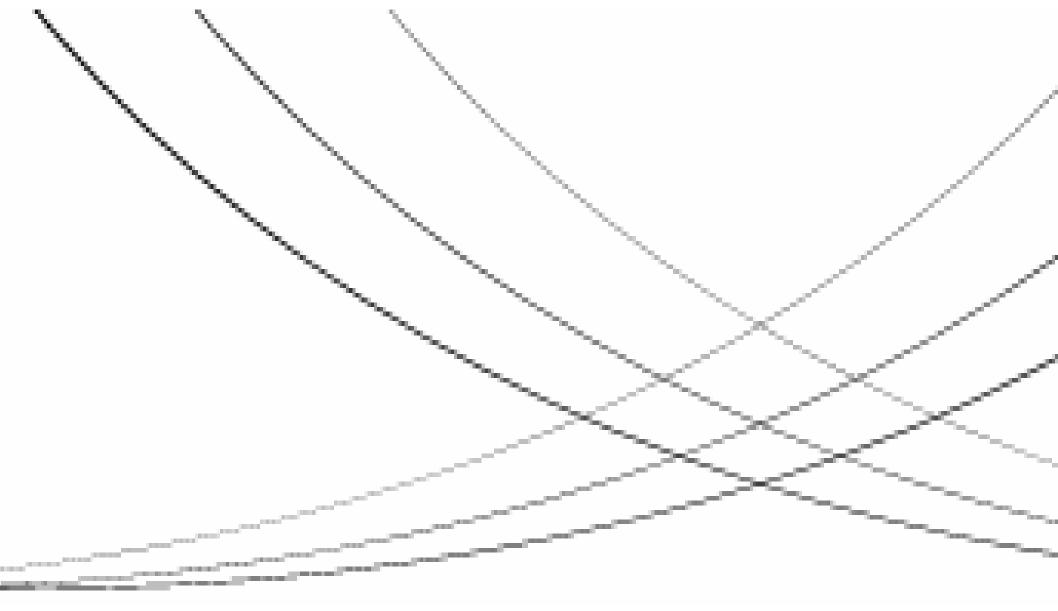


Fig. 3 Perchlorate analysis of tap water using IC-MS. Panel A: chromatogram from the conductivity detector, panel B: perchlorate chromatogram from MS, panel C: perchlorate (m/z 99 and 101) ions were found in mass spectra.

# 4. Conclusion

Shimadzu Prominence IC coupled with LCMS-2020 provides sensitive and reliable performance for the determination of perchlorate in drinking water. The method detection limit obtained in this study is 0.05 ppb, and the method precision, accuracy and sample recovery obtained in the method meets the quality criteria outlined by EPA 332.0.



**Table 2** Retention time and peak area reproducibility over 7 injections